

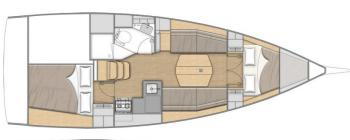
Provisional Specifications - Europe













GENERAL SPECIFICATIONS * _____

 L.O.A Hull length L.W.L. Beam Deep draft (Cast iron) Deep ballast weight Shallow draft (Cast iron) Shallow ballast weight Performance draft (Hydraulic retractable keel) Ballast weight performance Air draft (all masts), with aerial Light displacement Fuel capacity (standard) Fresh water capacity: standard 	10,77m 9,96m 9,50m 3,57m 2,00m 1 580kg 1,50m 1 860kg 1,25 - 2,550m 1 506kg 15,57m 5 470kg 130L	35'4" 32'8" 31'2" 11'9" 6'7" 3,482 lbs 4'11" 4,099 lbs 4'1" - 8'4" 3,319 lbs 51'1" 12,046 lbs 34 US Gal
Fresh water capacity:		

ARCHITECTS / DESIGNERS _____

- Naval Architect: Marc Lombard
- Outside & interior design: Nauta Design

EC CERTIFICATION *

- Category A 6 peopleCategory B 8 peopleCategory C 10 people

STANDARD SAILS DIMENSIONS * _____

 Classic mainsail (standard) 	31,00m ²	334 sq ft
Furling mainsail (Option)	26,00m ²	280 sq ft
 Self-tacking jib (standard) 	18,30m²	197 sq ft
 Furling genoa (106 %) 	26,10m ²	281 sq ft
• Code 0	40,00m²	430 sq ft
 Asymmetric spinnaker 	80,00m²	861 sq ft
Classical mast:		
- 1	12,82m	42'1"
- J	3,65m	12'
- P	12,66m	41'6"
- E	4,15m	13'7"
 Roller furling mast: 		
- 1	12,79m	42'
- J	3,65m	12'
- P	12,56m	41'2"
- E	4,50m	14'9"

PERFORMANCE SAILS (Requires standard classical mast)

Square top mainsail	34,70m²	373 sq ft
 Genoa (on Flatdeck furler) 	27m²	290 sq ft

^{*} Provisional specifications, boat in process of certification.



Provisional Specifications - Europe

STANDARD EQUIPMENT

CONSTRUCTION

- · Design in accordance with European Directive requirements and according to CE certification
- Monolithic hull design in polyester
- Monolithic structural inner moulding bonded to the hull
- Fibreglass and balsa wood sandwich contact deck, with diamond pattern non-slip coating
- Hull-deck join screwed, bonded and trimmed with 1 bulwark
- Cast iron keel fixed with bolts and stainless steel backing plates
- · 2 Underhung rudders with stainless steel stock
- · White coloured hull Grey metal hull graphics

DECK EQUIPMENT

RIGGING

- Standard mast ⁹/₁₀ anodized aluminum deck stepped, 2 aft-swept spreaders - Without backstay
- Anodised aluminum boom
- · Discontinuous stainless steel standing rigging
- Rigid boom vang with tackle
- Self-tacking jib rigging with on-deck furler
- Mainsail stay rope on the roof (with 2 chainplates)
- 1 Self-tacking jib track with traveller
- · Complete running rigging: Mainsail halyard, Genoa halyard with cleat on mast, Boom topping lift with cleat on mast, Mainsheet, 1 Self-tacking jib sheet
- 8 Clutches
- · 2 Flag halyards

WINCHES

- 1 Self-tailing winch (H35.2 STA) to port, on the roof
- 1 Aluminum "Speed Grip" winch handle
- 1 Winch handle box

SAILS

- Classic Dacron mainsail with Natural UV protection, cross cut, semi full batten
- Self-tacking jib Dacron with UV protection Natural, horizontal cut
- · Lazy jacks

MOORING LINES - MOORING

- Self-draining chain locker Clench bolt Hatch cover
- · Single stem roller
- 6 Aluminum mooring cleats Stainless steel chafing plate

SAFETY ON DECK

- Stainless steel pulpit 2 sections
- 2 Stainless steel pushpits
- 1 Lifebuoy support bracket
- · Double guard lines and stainless steel stanchions
- · Welded ring on pushpit for flag
- · Emergency ladder on pushpit

COCKPIT

- · Self-draining cockpit
- 1 Cockpit locker under port side bench
- 2 Lockers in cockpit bottom
- Side helm's seats (aft helm seats in trim)
- 1 Liferaft locker to aft of cockpit (Usable dimensions: 800mm x 505mm x 370mm / 2'7" x 1'8" x 1'3")
 Natural solid wood slatted cockpit benches (1,56m x 0,50m /
- 5'1" x 1'8")
- Polyester drop-leaf cockpit table, Stainless steel handrail
- Tilling positon: Stainless steel steering wheels 800mm diameter / 2'7" - Leather covered - Steering gear at the helm station - Steering line transmission system - Stainless steel handrail - 1 Cup holder
- 1 Steering compass to starboard of the companionway
- 2 Deck access points to tiller system
- 1 Emergency tiller
- Engine throttle and control panel on starboard
- · 2 Hinged PMMA companionway doors Sliding hatch made of **PMMA**
- · 1 Fixed, telescopic stainless steel swimming ladder

SWIM PLATFORM / AFT TRANSOM (in trim level)

- · Fully opening transom, convertible to bathing platform (2.35m x 0.70m / 7'9" x 2'4")
- · Manual opening using hoist, assisted by 2 pull cylinders
- Teak decking on swim deck
- 1 Fixed, telescopic stainless steel swimming ladder

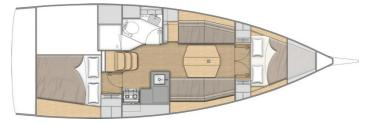


Provisional Specifications - Europe

INTERIOR

- Alpi walnut woodwork
- · Rovere Alevé type laminated floorboards
- Beige padding upholstery: Saloon & Cabins
- Néo 05 fabric interior upholstery
- · Mattresses in the cabins, HR35kg/m3 foam

Standard version: 2 cabins + 1 head



COMPANIONWAY

Headroom: 1,89m / 6'2"

- GRP saloon companionway coated with non-slip surface on the steps
- · 2 Stainless steel handrails covered with anthracite leather

SALOON

Headroom: 1,90 - 1,85m / 6'3" - 6'1"

- 2 Lengthways saloon bench sets, can be used as a single berth: an
 extension cushion for the port side bench seat is stowed against the
 bulkhead under the chart table
- Saloon table with 2 drop-leaves and 2 central top-access storage spaces. For the retractable keel version, the dimensions of the table are larger to accommodate the keel raising system
- · Storage under bench seats
- 2 LED ceiling lights
- 1 USB socket on the 12V electrical panel
- · 2 Panoramic roof windows
- · 2 Hull portholes with curtain
- 1 Flush deck hatch with fan, T44, blind and mosquito net

STARBOARD GALLEY

L-shaped galley - To starboard

Headroom: 1,85m / 6'1"

- · Worktop in compact Clay with painted wooden fiddles
- 1 1 rectangular stainless steel sink (320mm x 300mm / 1'1" x 1')
- 1 Mixer tap with hot/cold water under pressure
- 1 Gas cooker 2 burners Stainless steel oven on gimbal Stainless steel protection handrail
- Cool box 100 L / 26 US Gal top opening (Positive cold)
- · Storage and lockers
- 1 Dual compartment slide-out bin (2 x 15L / 2 x 4 US Gal)
- 1 230 V socket (in trim level)
- 1 Opening porthole on coaming in the side window with mosquito net

PORT SIDE CHART TABLE

Headroom: 1,85m / 6'1"

- Chart table with folding tray against the starboard bulkhead with shelves fitted with fiddles in the upper part
- 12 V electrical panel nearby
- 1 Adjustable LED spotlight
- 1 230 V socket (in trim level)
- 1 Single USB socket
- · 1 Fixed coaming window with pleated blind

OWNER'S CABIN

Headroom: 1,86m / 6'1"

- 1 Central double bed (2,02m x 1,60m 0,55m / 6'8" x 5'3" 1'10")
- 2 Hanging closets with 1 open shelf on top, open lockers along the hull
- · 2 Adjustable LED spotlights in the headboard
- 1 dual USB port outlet on each side of the bed (in trim level)
- · 1 230 V socket (in trim level) to port
- 1 Flush deck hatch with fan, T44, blind and mosquito net
- · 2 Hull portholes with curtain
- · Double door

STARBOARD AFT CABIN

Headroom: 1.80m / 5'11"

- 1 Double bed (2,00m x 1,60m x 1,30m / 6'7" x 5'3" x 4'3")
- 1 Hanging closet with 1 open shelf on the top
- · 1 Bed access sideboard
- · 2 Adjustable LED spotlights in the headboard
- 1 dual USB port (in trim level)
- 1 230 V socket (in trim level)
- 1 Opening porthole below cockpit seat with curtain (Mosquito net in trim level)

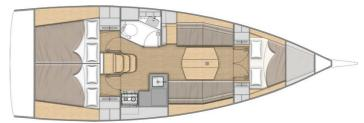
AFT PORT SIDE HEAD

Access through saloon

Headroom: 1,92m / 6'4"

- Shower with plexiglass door Self-draining storage bin 1 Mixer tap
- White polyester shower base
- 1 Manual toilet
- 1 80 L / 21 US Gal rigid holding tank
- 1 Polyester basin 1 Hot/cold water mixer tap
- 1 Cabinet
- 1 Mirror
- Toilet accessories
- · 1 Opening porthole in coaming
- 2 LED ceiling lights
- 1 230 V socket (in trim level, except for 3 cabins 1 head version)

3 cabins 1 head version (Option)



The head has a shower function mixer tap (no 230 V socket in trim level)

2 SYMMETRICAL AFT CABINS

Headroom: 1,80m / 5'11"

- 1 Double bed (2,00m x 1,40m x 1,13m / 6'7" x 4'7" x 3'8")
- 1 Hanging closet with 1 open shelf on the top
- 1 Bed access sideboard
- 2 Adjustable LED spotlights in the headboard
- 1 dual USB port (in trim level)
- 1 230 V socket (in trim level)
- 1 Opening porthole below cockpit seat with curtain (Mosquito net in trim level)



Provisional Specifications - Europe

ENGINE

- Engine Yanmar Diesel (Propeller shaft):
 - 21 CV/HP (standard)
 - 29 CV/HP (Option)
- Engine control Control panel in cockpit (To starboard)
- Engine compartment: Soundproofing foam Ventilation: 2 Air intakes and 1 powered air expulsion
- 1 Alternator (12V / 125Ah)
- 1 Rotomoulded diesel tank 130 L / 34 US Gal (below aft starboard cabin berth) Gauge on electrical panel 1 Deck filler
- Filters: Seawater Diesel Water separator
- · Stainless steel shaft line
- · Fixed three blades propeller
- 1 Engine access through companionway (opening with 2 gas struts)
- · 2 Access to side engine: Head & Aft cabin

ELECTRICITY _

- 12V circuit
- 1 AGM service battery (75Ah) 1 AGM engine battery (50Ah)
- 1 Power distributor
- 12 V electrical panel (Fuses Voltmeter 1 Fuel gauge)
- 1 Single USB socket at chart table
- · LED lighting: Overhead lights, Adjustable spotlight in cabins & at chart table
- · LED navigation lights: 1 Masthead light 1 Engine navigation light 1 Anchor light on masthead

PLUMBING

- 1 Rotomoulded freshwater tank 206 L / 54 US Gal, under berth in forward cabin
- · Electrical gauge on 12 V panel
- 1 Deck filler
- Pressurised electric water pump Expansion tank Inline filter
- 25 L / 7 US Gal Electric water heater (engine use) below saloon starboard bench
- 1 80 L / 21 US Gal rigid holding tank
- 1 Electric bilge pump 1 Manual bilge pump
- · 1 Electric shower drain pump

GAS _

- · Gas cylinder locker starboard aft cockpit
- · Regulator and safety tap
- · Gas leak detector

MISCELLANEOUS ITEMS

· Smoke detector



Provisional Specifications - Europe

TRIM LEVEL & PACKS

TRIM LEVEL _____

	CONFORT	FAMILIY
Teak slatted aft platform		•
Helm seats, slatted teak		
1 Halyard bag (to port)		
Hot/cold water cockpit shower	-	•
Galley: Compact sink cover with cutting board	•	•
Hifi Fusion + Interior loudspeakers & Waterproof exterior speakers	•	•
 Dual USB socket: in the saloon (x 1), in the forward cabin (x 2), in the aft cabins (x1) 	-	•
Full 230 V system (6 Inside sockets, 1 Shore power socket)	•	
40 Amperes battery charger	•	
2 AGM service batteries - 100Ah (in lieu of standard - 75Ah)	-	•
Mosquito nets for opening portholes	•	
Saloon: LED indirect lighting	•	
 Galley: Stainless steel 2 burner oven/grill cooker on gimbal (in lieu of standard) 	•	•
1 000 W Electric windlass + Remote control		•
Aft transom protection		
Bow stainless steel protection		
"Luxe" polyester drop-leaf cockpit table		
Outboard engine bracket		
Additional fresh water tank (130L / 53 US Gal)		
Galley: Sea water foot pump with cool box draining function		
Saloon & Cabins: Ventilators		

ELECTRONICS PACKS: B&G _____

	COASTAL	OFFSHORE
To starboard: 1 Triton² Graphic display	•	•
Sensor (Log, Speedometer, Temperature)	•	
Wind Sensor (Windvane, Anenometer)		
Windex Windvane		
• Starboard helmstation: 1 Multifunction touchscreen Zeus 7" wide wireless (GPS, Chart plotter, Card reader - Navionics Silver cartography included) - The Triton display moves to the port side		•
NAC3 autopilot + control (to port)		
 V60 VHF radio fixed to the chart table + AIS receiver function 		_

RIGGING PACKS (Incompatible with First Line Pack)

	DOWNWIND	UPWIND	DOWNWIND + UPWIND
1 Starboard manual (H35.2 STA) rigging winch + Cadet Grey halyard bag			
 Polyester bowsprit with integrated anchoring gear and bobstay (for Code 0 and asymmetric spinnaker) 			
 Asymmetrical spinnaker rigging / Code 0 (sheets, Blocks, Halyards) 			
 Additional jammers (on the roof for the halyard or on the coaming for the Genoa sheet, depending on the pack) 	1 Triple jammer, on starboard roof	2 Double jammers, in coaming (1 to port, 1 To starboard)	2 Double jammers, in coaming + 1 Single clutch, on the coachroof
Rigging run back to cockpit (except boom topping lift)	•	•	•
 2 Manual (H40.2 STA) genoa sheet winches + Aluminum "Speed Grip" winch handle + Winch handle box 			
 Genoa sheet 3D adjustment rings on the roof (replacing the self-tacking jib track and the traveller) 		-	
 Genoa sheet on furler, high resistance Dacron (to replace the standard self- tacking jib) 		-	-

IN-MAST FURLER PACK _____

- The standard Dacron self-tacking jib is retained.

 Anodised aluminium ⁹/₁₀th in-mast furler, 2 sets of spreader bars

 Dacron cross-cut mainsail



Provisional Specifications - Europe

PERFORMANCE PACK ____

FIRST LINE ALU PACK (incompatible with the rigging packs)

Requires standard classic mast and a trim level

Boast supplied without sail - Performance sails optional

- · Polyester bowsprit with integrated anchoring gear and bobstay (for Code 0 and asymmetric spinnaker)
- Flatdeck genoa furler
- Additional jammers: 1 Double jammer on coaming to port and starboard for mainsail sheet, genoa sheet, adjustment of Genoa sheet traveller (control line) + 1 Triple jammer on the roof for spinnaker halyard/code 0
- Performance, Punch, Dyneema core running rigging (Halyards: Mainsail, Genoa, Code 0, Asymmetric spinnaker)
- Genoa sheet 3D adjustment rings on the roof
- Asymmetrical spinnaker rigging / Code 0 (sheets, Blocks, Halyards)
- German system (Two-way mainsheet at the helm station)
- 1 Starboard manual (H35.2 STA) rigging winch + Cadet Grey halyard bag
- 2 Manual (H40.2 STA) genoa sheet winches + Aluminum "Speed Grip" winch handle + Winch handle box
- Performance hull decoration (Red sticker)

OPTIONS

HULL - DECK - COCKPIT _____

- · Pearl grey gel-coat
- · Slatted teak cockpit floor
- Synthetic covering for bottom of cockpit (flexible, removable covering with press stud attachment, imitation teak slats)
- "Luxe" polyester/wood cockpit table, Stainless steel handrail, 1 Waterproof USB socket for charging smartphone or using LED lighting (lighting not supplied), Central storage (15L / 4 US Gal), Cup holders - requires Confort trim level
- Cover for "Luxe" cockpit table (Cadet Grey)
- Steering wheels covers (Cadet Grey)
- "Luxe" coachroof sprayhood (Cadet Grey)
- "Luxe" bimini (Cadet Grey)
- · Cockpit seats Dolce 51
- 12 V tunnel bow thruster (Side Power) + Dedicated batteries and charger (50Ah - 12V)
- 2 Mooring cleats on transom
- · 3 folding blades propeller
- · Mooring kit:
- Moothing Kit.
 Delta 16 kg/32 lbs anchor (galvanized steel)
 Chain (Diameter: 10mm / ³/₈" Length: 28m / 92')
 Line (Diameter: 18mm / ¹¹/₁₆" Length: 40m / 131')
 6 Fenders M (Diameter: 200mm / 8" Length: 635mm / 2'1")
 4 Moorings lines (Diameter: 16mm / ⁵/₈" Length: 12m / 39'4")
 Electric windlass (1 000 W) Remote control (not compatible with
- Family trim level)
- · Windlass control in cockpit with chain counter
- · Access openings to port and starboard
- Outboard engine bracket (not compatible with Family trim level)
- Shore fresh water supply
- Stand + support plates on the hull (option required for grounding the retractable keel version)
- Opening porthole on the cockpit coaming + Mosquito screens in the aft cabins

B&G ELECTRONIC

- · WR10 Wireless autopilot remote control
- AIS 500

RIGGING - SAILS

- Performance sail pack (implies pack First Line Alu): High resistance Dacron square-topped mainsail, 4 battens, Natural UV protection, cross cut + Genoa sheet on Flatdeck furler, high resistance Dacron, Natural UV protection, cross cut
- · Code 0 on furler for mast with in-mast furling or standard mast -Mylar Taffetas (implies pack Downwind or First Line pack)
- Natural colour Lazy bag
- Self-tacking jib rigging (track and traveller) implies pack Upwind or Upwind & Downwind pack

WINCHES

• 1 Port electric primary winch (H35.2 STAEH), in lieu of standard

INTERIOR EQUIPMENT _____

LAYOUT VERSIONS

- · 2 cabins 1 head version
- · 3 cabins 1 head version

AMBIANCE

- Interior woodwork: Alpi white oak
- Brown oak laminated floors (only with Alpi white oak woodwork)
- · Interior upholstery according to colour chart
- Macadamia padding upholstery: Saloon & Cabins
- Companionway steps made from mixed wood on floor

ON BOARD COMFORT EQUIPMENT

- Sea water foot pump, in galley (with cool box drainage function)
- · Additional fresh water tank (130L / 34 US Gal) below aft port side cabin bed
- Grey water recovery tanks (130L / 34 US Gal) for sailing in inland waters - Not compatible with additional water tank
- · 16 000 BTU air conditioning full boat (only for use via shore power supply) - Not compatible with 3 cabin version
- 8 000 BTU air conditioning saloon and front cabin (only for use via shore power supply)
- 8 000 BTU Autonomous air conditioning on Lithium battery in forward cabin and saloon, operating duration: 3 hours on battery, useful when at anchor. + recharging and use of motor or shore power - (12V - 230V) (Not compatible with heating, inverter, lithium battery options - required Confort or Family trim level) Included:
- 1 Dedicated 12 V/230 V 2 000 W inverter (this inverter does not allow the onboard comfort options)
- 3 Lithium batteries (90Ah)
- 1 60 Ah service battery charger (replacing the 40 Ah charger for the trim level)
- Navicolor 3.5" screen for displaying the battery charge level
- Forced air heating fuel
- 1 12V / 230V inverter 2 000 W
- · Quiet Flush seawater electric toilet
- Shore fresh water supply
- 1 90 Ah lithium battery replacing the 2 AGM100 Ah service batteries (requires trim level). The engine battery is still AGM + Navicolor 3.5" screen for displaying the battery charge level